
BEE-BOT TREASURE ISLAND



BEE-BOT

TREASURE ISLAND 401




Can you find the Pirates Treasure? It is hidden somewhere on this map. Follow the instructions and you might find where it is.

1a: Start at the Pirate Ship.

Sandy Beach --> Croc Swamp --> Volcano --> Cliff --> Two

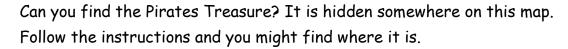
Towers --> Crystal Cave and do a 360 (turn a full circle).

Reverse to the Pirate Ship. Turn left 90 degrees. Move
forward 3km, turn right 90 degrees, then move forward
until you reach a shady place. The treasure is here!



BEE-BOT





Cliff --> Croc Swamp --> Pirate Ship --> Shark Bay --> Two Towers --> Turn right 90 degrees. Reverse to Crystal Cave. Travel to Compass. Reverse to the Wobbly Bridge. Now go and have a swim in a safe part of the ocean. Turn 360 degrees. The treasure is here!



BEE-BOT TREASURE ISLAND



BEE-BOT




Can you find the Pirates Treasure? It is hidden somewhere on this map. Follow the instructions and you might find where it is.

3a: Start at Sandy Beach.

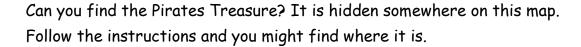
Water Falls --> Grassy Headland --> Volcano --> Croc Swamp -->Stony Creek --> Turn right 90. Reverse to a calm harbour. Now go fishing for shark. Do a 360 degree turn. Go forward 3. Turn 180 degrees. Forward 3.

The treasure is here!



BEE-BOT

TREASURE ISLAND ANSWERS



ANSWERS for **BURIED TREASURE**:

2a: Sandy Beach 3a: Shark Bay 1a: Two Towers

401: Two Towers 402: Sandy Beach 403: Shark Bay

